



The Leading Enterprise Internet of Things Solution

Wireless AC Voltage Detection Sensors (24-500 VAC)

General Description

The ALTA wireless AC voltage detection sensor can interface with other devices to detect voltage from 24 VAC to 500 VAC. The sensor notifies of the presence or absence of voltage. It is intended for use on power sources or power supplies up to 500 VAC. Not intended for voltages higher than 600 VAC and also not intended for use with DC sources without permission. Perfect for monitoring electrical appliances.

- · Wireless interface for detecting voltage.
- · Detects voltage from 24 to 500 VAC.

Principle of Operation

The ALTA wireless AC voltage detection sensor can be connected to the positive and ground terminals of an electrical device or power supply line, triggering on the state change from voltage presence to absence and vice versa. The information is sent to the iMonnit Online Sensor Monitoring and Notification System where the data is displayed as either "No Voltage" or "Voltage Detected". The data is stored in the online system and can be reviewed and exported as a spread sheet or graph. Notifications can also be set up through the online system to alert the user when certain criteria have been met.

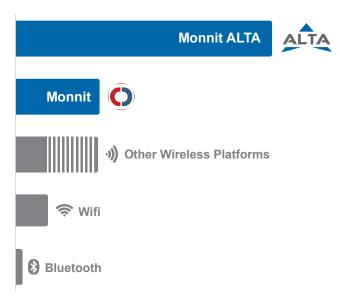
Example Applications

- Sprinkler Systems
- HVAC Systems
- Appliances
- · Electrical Sources
- Power Couplings
- · Line Power
- Power Supplies
- · Sump Pumps
- And many more...

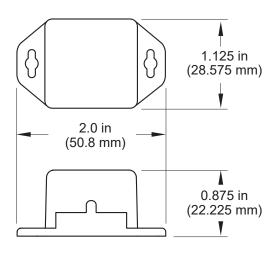
Features of Monnit ALTA Sensors

- Wireless range of 1,000+ feet through 12-14 walls.*
- Frequency Hopping Spread Spectrum (FHSS).
- Improved interference immunity.
- Improved power management for longer battery life.**
 (10+ years on AA batteries)
- Encrypt-RF™ Security (Diffie-Hellman Key Exchange + AES-128 CBC for sensor data messages).
- Onboard data memory / storage (up to 512 readings per sensor).
 - 10 min heartbeats = 3.5 days
 - 2 hour heartbeats = 42 days
- · Over-the-air updates (future proof).
- Free iMonnit basic online wireless sensor monitoring and notification system to configure sensors, view data and set alerts via SMS text and email.
- * Actual range may vary depending on environment.
- ** Battery life is determined by sensor reporting frequency and other variables. Other power options are also available.

Wireless Range Comparison



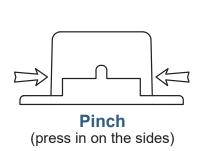


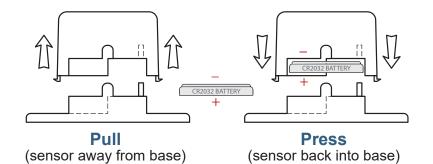


| ALTA Commercial Coin Cell Wireless AC Voltage Detection Sensor - Technical Specifications | | |
|---|--|--|
| Supply Voltage | 2.0 - 3.8 VDC * | |
| Current Consumption | 0.2 μA (Sleep Mode) 0.7 μA (RTC Sleep) 570 μA (MCU Idle) 2.5 mA (MCU Active) 5.5 mA (Radio RX Mode) 22.6 mA (Radio TX Mode) | |
| Operating Temperature Range (Board Circuitry and Coin Cell) | -7°C to +60°C (20°F to +140°F) ** | |
| Optimal Battery Temperature Range (Coin Cell) | +10°C to +50°C (+50°F to +122°F) | |
| Sensor Resolution | 11 bit (single ended) | |
| Conversion Time | 228 μs | |
| Full Scale Voltage | 24 - 500 VAC | |
| Maximum Input Voltage | 600 VAC *** | |
| Integrated Memory | Up to 512 sensor messages | |
| Wireless Range | 1,000+ ft. non-line-of-sight | |
| Security | Encrypt-RF™ (256-bit key exchange and AES-128 CTR) | |
| Weight | 0.7 Ounces | |
| Certifications F© CE Industry Canada | 900 MHz product; FCC ID: ZTL- G2SC1 and IC: 9794A-G2SC1. 868 and 433 MHz product tested and found to comply with: EN 300 220-2 V3.1.1 (2017-02), EN 300 220-2 V3.1.1 (2017-02) and EN 60950. | |

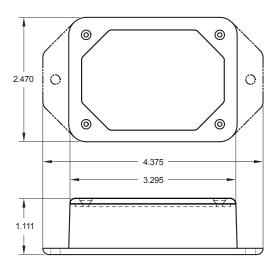
- * Hardware cannot withstand negative voltage. Please take care when connecting a power device.
- ** At temperatures above 100°C, it is possible for the board circuitry to lose programmed memory.
- *** Connecting to power sources over 600 volts can damage the hardware.

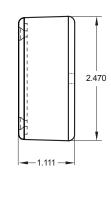
PinchPower™ Enclosures











| ALTA Commercial AA Wireless AC Voltage Detection Sensor - Technical Specifications | | |
|--|--|--|
| Supply Voltage | 2.0 - 3.8 VDC (3.0 - 3.8 VDC Using Power Supply) * | |
| Current Consumption | 0.2 μA (Sleep Mode) 0.7 μA (RTC Sleep) 570 μA (MCU Idle) 2.5 mA (MCU Active) 5.5 mA (Radio RX Mode) 22.6 mA (Radio TX Mode) | |
| Operating Temperature Range (Board Circuitry and Batteries) | -18°C to 55°C (0°F to 130°F) using alkaline -40°C to 85°C (-40°F to 185°F) using lithium ** | |
| Optimal Battery Temperature Range (AA) | +10°C to +50°C (+50°F to +122°F) | |
| Sensor Resolution | 11 bit (single ended) | |
| Conversion Time | 228 μs | |
| Full Scale Voltage | 24 - 500 VAC | |
| Maximum Input Voltage | 600 VAC *** | |
| Integrated Memory | Up to 512 sensor messages | |
| Wireless Range | 1,000+ ft. non-line-of-sight | |
| Security | Encrypt-RF™ (256-bit key exchange and AES-128 CTR) | |
| Weight | 3.7 Ounces | |
| Certifications FC CE Industry Canada | 900 MHz product; FCC ID: ZTL- G2SC1 and IC: 9794A-G2SC1. 868 and 433 MHz product tested and found to comply with: EN 300 220-2 V3.1.1 (2017-02), EN 300 220-2 V3.1.1 (2017-02) and EN 60950. | |

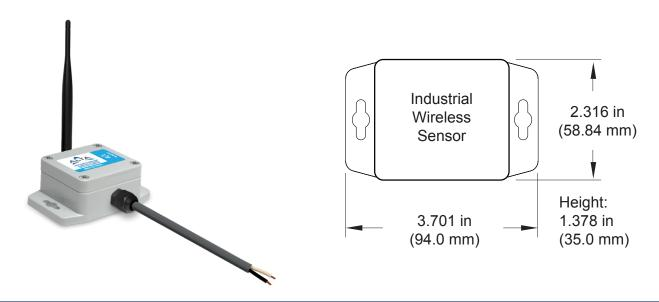
- * Hardware cannot withstand negative voltage. Please take care when connecting a power device.
- ** At temperatures above 100°C, it is possible for the board circuitry to lose programmed memory.
- *** Connecting to power sources over 600 volts can damage the hardware.

Power Options

The standard version of this sensor is powered by two replaceable 1.5 V AA sized batteries (included with purchase).

This sensor is also available with a line power option. The line powered version of this sensor has a barrel power connector allowing it to be powered by a standard 3.0 - 3.6 V power supply. The line powered version also uses two standard 1.5 V AA batteries as backup for un-interupted operation in the event of line power outage.

Power options must be selected at time of purchase, as the internal hardware of the sensor must be changed to support the selected power requirements.



| ALTA Industrial Wireless AC Voltage Detection Sensor - Technical Specifications | | | |
|---|--------------------------------|--|--|
| Supply Voltage | | 2.0 - 3.8 VDC (3.0 - 3.8 VDC Using Power Supply) * | |
| Current Consumption | | 0.2 μA (Sleep Mode) 0.7 μA (RTC Sleep) 570 μA (MCU Idle) 2.5 mA (MCU Active) 5.5 mA (Radio RX Mode) 22.6 mA (Radio TX Mode) | |
| Operating Temperature Range (Board Circuitry and Battery) | | -40°C to +85°C (-40°F to +185°F) ** | |
| Included Battery | Max Temperature Range: | -40° to +85°C (-40° to +185°F) | |
| | Capacity: | 1800 mAh | |
| Optional Solar Feature | Solar Panel: | 5VDC / 30mA (53mm x 30mm) | |
| | Charging Temperature Range: | 0° to 45°C (32° to 113°F) | |
| | Max Temperature Range: | -20° to 60°C (-4° to 140°F) | |
| | Included Rechargeable Battery: | 600 mAh / >2000 Charge Cycles (80% of initial capacity) | |
| Sensor Resolution | | 11 bit (single ended) | |
| Conversion Time | | 228 μs | |
| Full Scale Voltage | | 24 - 500 VAC | |
| Maximum Input Voltage | | 600 VAC *** | |
| Integrated Memory | | Up to 512 sensor messages | |
| Wireless Range | | 1,000+ ft. non-line-of-sight | |
| Security | | Encrypt-RF™ (256-bit key exchange and AES-128 CTR) | |
| Weight | | 4.7 Ounces | |
| Enclosure Rating | | NEMA 1, 2, 4, 4x, 12 and 13 rated, sealed and weather proof | |
| UL Rating | | UL Listed to UL508-4x specifications (File E194432) | |
| Certifications | FC (E Industry Canada | 900 MHz product; FCC ID: ZTL- G2SC1 and IC: 9794A-G2SC1. 868 and 433 MHz product tested and found to comply with: EN 300 220-2 V3.1.1 (2017-02), EN 300 220-2 V3.1.1 (2017-02) and EN 60950. | |

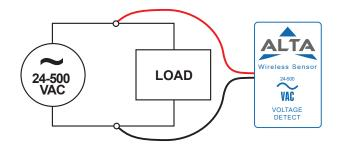
^{*} Hardware cannot withstand negative voltage. Please take care when connecting a power device.

^{**} At temperatures above 100°C, it is possible for the board circuitry to lose programmed memory.

^{***} Connecting to power sources over 600 volts can damage the hardware.

Proper Installation:

If the sensor is not connected to the power source properly, it will appear that the sensor is broken. Please follow this wiring diagram to ensure proper performance and detection.



Commercial Grade Sensors:

Monnit commercial grade sensors are designed for applications in ordinary environments (normal room temperature, humidity and atmospheric pressure). Do not use these sensors under the following conditions as these factors can deteriorate the product characteristics and cause failures and burn-out.

- Corrosive gas or deoxidizing gas chlorine gas, hydrogen sulfide gas, ammonia gas, sulfuric acid gas, nitric oxides gas, etc.).
- Volatile or flammable gas.
- Dusty conditions.
- · Under low or high pressure.
- · Wet or excessively humid locations.
- · Places with salt water, oils chemical liquids or organic solvents.
- · Where there are excessively strong vibrations.
- Other places where similar hazardous conditions exist.

Use these product within the specified temperature range. Higher temperature may cause deterioration of the characteristics or the material quality.

Industrial Grade Sensors - Type 1, 2, 4, 4X, 12 and 13 NEMA Rated Enclosure:

Monnit's Industrial sensors are enclosed in reliable, weatherproof NEMA rated enclosures. Our NEMA rated enclosures are constructed for both indoor or outdoor use and protect the sensor circuitry against the ingress of solid foreign objects like dust as well as the damaging effects of water (rain, sleet, snow, splashing water, and hose directed water).

- Safe from falling dirt.
- Protects against wind blown dust.
- · Protects against rain, sleet, snow, splashing water, and hose directed water
- Increased level of corrosion resistance
- · Will remain undamaged by ice formation on the enclosure



Monnit Corporation 3400 South West Temple Salt Lake City, UT 84115 801-561-5555 www.monnit.com

For more information about our products or to place an order, please contact our sales department at 801-561-5555.

Visit us on the web at www.monnit.com.